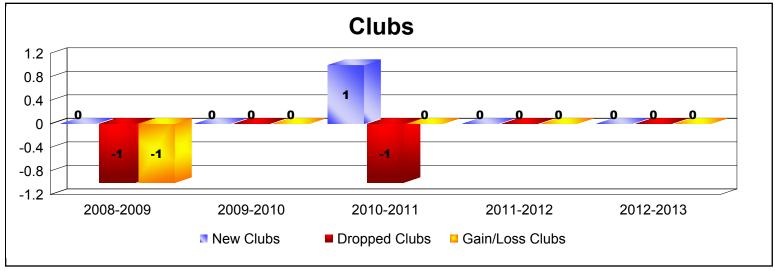
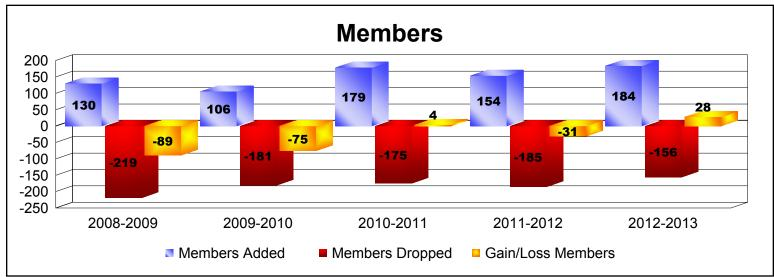
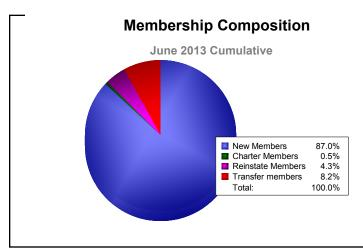
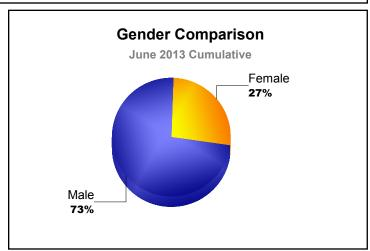
District 5M 6 As of June 2013 Cumulative

Year	New Clubs	Dropped Clubs	Gain/ Loss Clubs	New Members	Charter Members	Reinstate Members	Transfer Members	Total Member Added	Total Members Dropped	Gain/ Loss Members
2008-2009	0	-1	-1	121	0	7	2	130	-219	-89
2009-2010	0	0	0	102	0	3	1	106	-181	-75
2010-2011	1	-1	0	118	51	3	7	179	-175	4
2011-2012	0	0	0	149	0	3	2	154	-185	-31
2012-2013	0	0	0	160	1	8	15	184	-156	28
Average	0	0	0	130	10	5	5	151	-183	-33









MBR0065 Page 1 of 1 9/12/2013 11:21:15AM